Unlock Your Inner Songwriter: Writing Your Own Lyrics, Melodies, and Chords


If you've ever dreamed of writing your own songs but don't know where to start, this comprehensive guide is here to help. Whether you're a complete novice or an experienced musician looking to expand your skills, this article will provide you with all the tools and techniques you need to craft captivating songs from scratch.

Lyrics are the words that form the foundation of a song. They convey the story, evoke emotions, and create a memorable connection with the listener. Here are some tips for writing effective lyrics:

- Start with a concept: What is the main idea or theme you want to convey? Whether it's a personal experience, a social commentary, or a fictional narrative, define your concept clearly.
- Create vivid imagery: Use sensory details and strong verbs to paint a picture in the listener's mind. Sensory imagery appeals to the reader and stimulates their imagination.
- Craft memorable phrases: Catchy hooks and clever wordplay can make your lyrics stand out. Don't be afraid to experiment with rhyme, alliteration, and metaphors.
- Consider the structure: Most songs follow a verse-chorus-bridge format. The verses tell the story, the chorus delivers the main message, and the bridge provides a contrasting or reflective section.

 Get feedback: Share your lyrics with trusted friends, family, or songwriting partners. Their feedback can help you refine your ideas and identify areas for improvement.

The melody is the tune that carries the lyrics. It's what makes a song catchy and memorable. Here's how to create effective melodies:



Beginning Songwriting: Writing Your Own Lyrics,Melodies, and Chords by Andrea Stolpe★ ★ ★ ★ ★ ★ ★ ★ 4.6 out of 5Language: EnglishFile size: 23689 KBText-to-Speech : EnabledScreen Reader : SupportedWord Wise: EnabledPrint length: 160 pages



- Hum or sing melodies: Don't limit yourself to instruments. Humming or singing melodies can help you find natural and expressive lines.
- Explore scales and intervals: Learn about musical scales and intervals. This knowledge will provide you with a solid foundation for creating harmonious melodies.
- Listen to your favorite songs: Analyze the melodies of songs you enjoy. Pay attention to their rhythm, phrasing, and structure.
- Experiment with instruments: Experiment with different instruments to explore a wider range of melodic possibilities. Some instruments,

such as the guitar or piano, can provide a structured framework for melody creation.

 Record and edit melodies: Use a recording device to capture your melodies. This allows you to listen back, evaluate them, and make adjustments as needed.

Chords provide the harmonic foundation for a song. They support the melody and enhance its emotional impact. Here's how to master chord progressions:

- Learn basic chords: Familiarize yourself with major, minor, and dominant seventh chords. These form the basis for many popular songs.
- Understand chord progressions: Learn about different chord progressions and how they create specific moods and atmospheres.
- Experiment with voicings: Different ways of playing the same chord, known as voicings, can create unique sonic effects. Experiment with different voicings to find the one that best suits your song.
- Use a chord chart: A chord chart can provide you with a visual representation of different chords and their fingerings. This can be a helpful reference when writing or playing music.
- Listen and analyze: Pay attention to the chord progressions used in your favorite songs. This will help you develop an understanding of how chords work together.

Once you have a handle on lyrics, melodies, and chords, it's time to put it all together. Here's a step-by-step songwriting process:

- Define your concept: Start with a clear idea of what you want to write about.
- Write the lyrics: Craft your lyrics using the techniques discussed earlier.
- Create the melody: Develop a melody that complements the lyrics and evokes the desired emotion.
- Harmonize the melody: Choose chords that support the melody and enhance its impact.
- Refine and edit: Listen to your song critically. Make adjustments to the lyrics, melody, or chords as needed to improve its flow and impact.
- Share and perform: Once you're satisfied with your song, share it with others and consider performing it live.

Writing your own songs is a fulfilling and rewarding experience. By mastering the art of lyric writing, melody crafting, and chord progressions, you can unlock your inner songwriter and express your emotions through the power of music. With dedication and practice, you can create songs that move and inspire others.


So pick up your pen, instrument, and let your creativity flow. The world is waiting to hear your unique musical voice.

Buy Writing Your Own Lyrics, Melodies, and Chords Now!

Beginning Songwriting: Writing Your Own Lyrics,

Melodies, and Chords by Andrea Stolpe

 \Rightarrow \Rightarrow \Rightarrow \Rightarrow \Rightarrow 4.6 out of 5 Language : English



File size: 23689 KBText-to-Speech :EnabledScreen Reader :SupportedWord Wise:EnabledPrint length:160 pages




Accounting Made Simple

Unlock Financial Literacy: Dive into "Accounting Explained In 100 Pages Or Less"



Embark on an enlightening journey with "Accounting Explained In 100 Pages Or Less," the ultimate guide for comprehending essential financial concepts. Designed for...



The Intrepid Wanda Jablonski and the Power of Information

In the heart of Nazi-occupied Poland, amidst the darkness and despair, a beacon of hope flickered—Wanda Jablonski, a courageous librarian who dedicated her...